




F is for Fake: how students deal critically with posttruth




With Linda Ruas and Julietta Schoenmann

IATEFL, Brighton, April 11th, 2018



In this presentation we will...

- explore the online media context
- briefly explain key terms
- consider two possible ways forward
- share examples of practical classroom materials
- provide insights gained from trialling the materials



post-truth

ADJECTIVE

Relating to or denoting circumstances in which objective facts are less influential in shaping public opinion than appeals to emotion and personal belief



How do our students get their news?

The online media context



Anti-journalism journalism Sharing news as performance

Making a good impression

Communication as ritual

Two possible ways forward...

Everyone is entitled to their own opinions.

They are not entitled to their own facts.



How to spot fake news

- Take a closer look
- Look beyond the headline
- Check other sources
- Check the facts
- Check your biases
- Is it a joke?



Fact Check > Fauxtography


Did Donald Trump Scare a Group of Schoolchildren? 4 April 2018 - A video showing terrified reactions of a group of

children as the president enters a classroom is actually two different clips that were edited together.

Fact checking sites

Snopes: <u>snopes.com/</u> PolitiFact: <u>politifact.com</u> Fact Check: <u>factcheck.org/</u> BBC Reality Check: <u>bbc.com/news/reality-check</u> Channel 4 Fact Check: <u>channel4.com/news/factcheck</u> Reverse image search from Google: <u>google.com/reverse-image-</u> <u>search</u>







Practical classroom activities

Practical classroom tasks :

1/ Quiz - practice distinguishing between fake and real news

2/ Discussions - reasons why people (choose to) believe fake news

3/ Ranking - to raise awareness of why fake news

4/ **Translation** - to negotiate meaning: groups make a poster about how to recognise fake news

5/ **Skills development:** videos on how to spot and why people share fake news; research to find fake news; write real and fake news and guess

6/ Infographics / graphs to practice interpreting

7/ Wiki / blog / Moodle - develop News Literacy, Digital Literacy, Number Literacy, Critical Literacy

Was it true? – what do you think?



Donald J. Trump @realDonaldTrump

Thank you for all of the nice compliments and reviews on the State of the Union speech. 45.6 million people watched, the highest number in history. @FoxNews beat every other Network, for the first time ever, with 11.7 million people tuning in. Delivered from the heart!

12:02 PM - Feb 1, 2018

♥ 22,931 1,13,507 ♥ 64,319

θ

According to Nielsen data, Mr Obama's first official State of the Union speech in 2010 attracted 48 million viewers. Mr Clinton's State of the Union pulled in a record 66.9 million television viewers

in 1993. Mr Bush pulled in 62.1 million in 2003, a few weeks before

the Iraq War. http://www.bbc.co.uk/news/world-us-canada-42897622



Rep. Don Beyer 🤣 @RepDonBeyer

Just like Trump's "largest Inauguration crowds ever."

Viewership numbers for the first State of the Union by:

Obama: 48 million George W. Bush: 51.8 million Clinton: 45.8 million

A ridiculous thing to lie about. twitter.com/realdonaldtrum... 12:34 PM - Feb 1, 2018





#SOTU TV Viewers 2018 45 6M 2017: 47.7M* 2016: 31.3M 2015: 31.7M 2014: 33.3M 2013: 33.5M 2012: 37.8M 2011: 42.8M 2010: 48.0M 2009: 52.4M* 2008: 37.5M 2007: 45.5M 2006: 41.7M 2005: 38.4M 2004: 43.4M 2003: 62.1M 1993: 66.9M* (largest TV audience)

*Not an official SOTU 12:42 PM - Feb 1, 2018 ♀ 241 ℃ 618 ♡ 880

Real or fake news? – what do you think (and why)?

1/ In August a devastating hurricane hit the Americas - so powerful it broke records - first category-six storm ever!


2/ Hundreds of people died in the Grenfell Tower fire: 42 people found dead in one room; baby rescued from the building 12 days after the fire; baby thrown from 10th floor during the fire survived.

3/ When Storm Harvey displaced thousands in Texas, US, in August, a Canadian Iman closed his mosque's doors to Christian victims.

4/ Last September girl called Frida Sofia trapped in a deadly earthquake in Mexico.

5/ UK Labour leader Jeremy Corbyn had to do his paperwork on the floor of a train as there were no seats.

Answers – but why would people believe the news?



1/ False – category 6 hurricanes don't exist!

2/ All false – 71 people died; no records of any babies in the stories or 42 bodies in one room

3/ False – the Canadian Iman had never even been to Texas!

4/ False - Frida Sofia never existed!

5/ True – Virgin boss Richard Branson (Conservative supporter) circulated CCTV footage that showed that there were seats on that train but this was later shown to be false.

Videos / listening tasks:

Everyone needs to pay attention to Hurricane Irma. Shes predictants come throug mexico hit us and everything inbetween up to huston. Shes already a neegory 2 and hasnt even got into warm wher yet.

www.bbc.co.uk/news/world-42487425

Listen to the video and note down:

- 3 reasons why people share fake news
- 3 ways of spotting fake news

Discussion: rank these uses of fake news around the world (most 5 to least 1 dangerous) and agree on why:

- a) Control e.g. Despots using fake news as a weapon to quell dissent
- **b)** Political propaganda e.g. Campaigns to meddle with elections in the US, UK, France, Germany and Catalonia
- c) Religious propaganda e.g. WhatsApps increasing religious tensions in India & Myanmar
- d) Ignorance? e.g. fake news via messaging and Messenger
- e) (April Fools) Jokes?

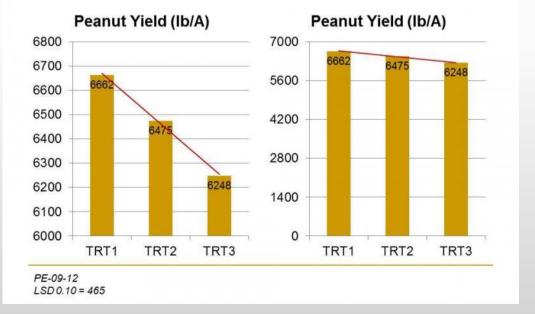
https://www.axios.com/trump-effect-a-worldwide-fake-news-crisis-1515110917-10ce48c4-f7f2-4b3e-81f5-b47bd6fd9125.html



Graphs & statistics

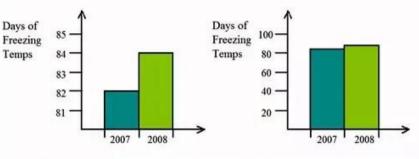
Be Careful How/What You Say!

Why statistics is important!



Misleading Graphs

Compare the two graphs



Both show exactly the same data. However, the graph on the left makes the change appear to be much larger than it really is because the numbers on the vertical axis do not start at 0. Each vertical mark on the left graph represents 1 and each mark on the right represents 20 (the scale changes).

Image Source: http://www.his.washk12.org/

Stage-managed photos:





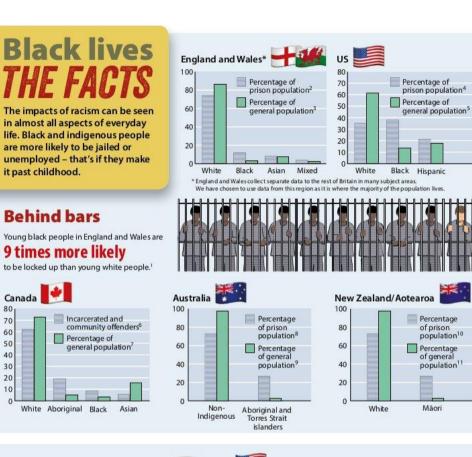
Infographics:

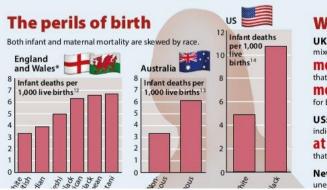
how many young black people are in prison in the UK compared to young white people?

https://eewiki.newint.org/index.php?title=QUIZZES

quiz/infographic: eewiki.newint.org







Work

UK: unemployment rate for black, mixed race and Pakistani people is

more than twice that of white people and more than 3 times

for Bangladeshi people.¹⁸

US: unemployment rate of indigenous and black people is at least twice

that of white people.¹⁹

New Zealand/Aotearoa: unemployment rate for Māori

Developing Critical Literacy, Digital Literacy, Number Literacy, News Literacy:



'All information is not created equal'

The News Literacy Project: <u>www.thenewsliteracyproject.org</u>

Benefits for multilingual ESOL groups:

- Adults: understand importance of reading news regularly to contextualise fake news and importance of talking to their children about fake news
- Teens: discuss, rank and understand propaganda and manipulation as part of safeguarding
- Translanguaging: valuing L1 to negotiate meaning in English
- Language and skills development: e.g. new sets of vocabulary; research to find fake news; write real and fake news items and guess which
- LOTS to HOTS (lower order >> higher order thinking skills)
- Critical literacy pedagogy and bringing news/global issues into class

More useful resources:

- <u>https://www.theguardian.com/commentisfree/2017/nov/10/fake-news-social-media-current-affairs-approval</u>
- <u>https://www.theguardian.com/us-news/2016/nov/16/facebook-bias-bubble-us-election-conservative-liberal-news-feed</u>
- <u>https://www.youtube.com/watch?v=Yasx9utavPk&feature=youtu.be</u>
- <u>https://www.youtube.com/watch?v=MVBe6_o4cMI</u>
- Post-truth: The New War on Truth and How to Fight Back (Matthew d'Ancona)
- Fake News in Real Context (Paul Levinson)

Any questions / comments?

contact us (and GISIG): gisig@iatefl.org